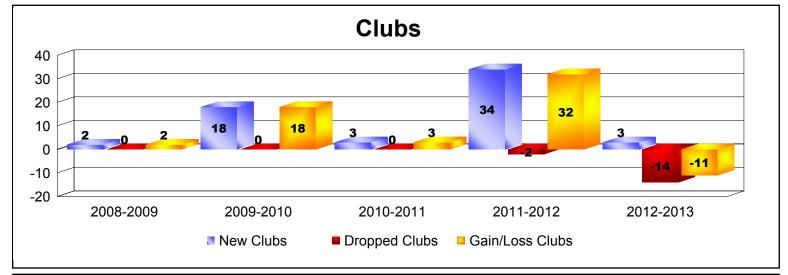
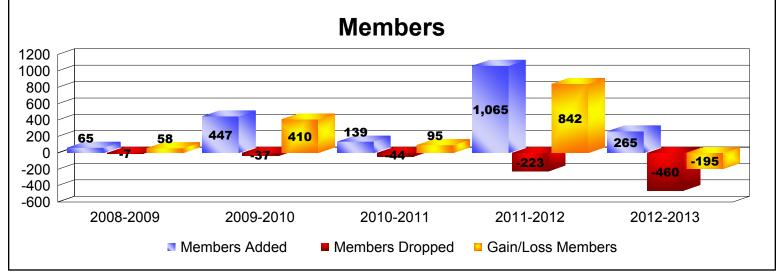
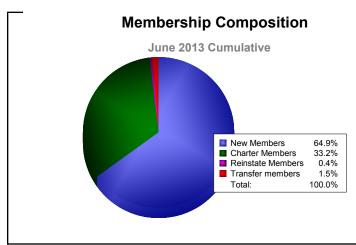
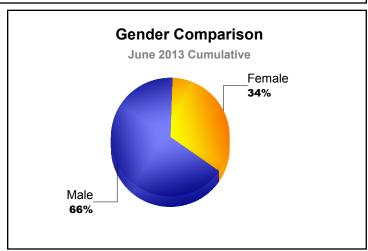
District 383 As of June 2013 Cumulative

Year	New Clubs	Dropped Clubs	Gain/ Loss Clubs	New Members	Charter Members	Reinstate Members	Transfer Members	Total Member Added	Total Members Dropped	Gain/ Loss Members
2008-2009	2	0	2	11	54	0	0	65	-7	58
2009-2010	18	0	18	32	414	1	0	447	-37	410
2010-2011	3	0	3	65	72	2	0	139	-44	95
2011-2012	34	-2	32	121	916	16	12	1065	-223	842
2012-2013	3	-14	-11	172	88	1	4	265	-460	-195
Average	12	-3	9	80	309	4	3	396	-154	242









MBR0065 Page 1 of 1 9/12/2013 11:20:36AM